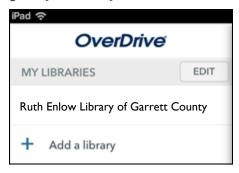
How to borrow an eBook or audiobook


- Open OverDrive Media Console (OMC) for iOS.
- Swipe away from the left edge (bezel) of your screen to open the Home menu. Or, if you're using a legacy version of OMC, tap the **Get Books+** button in the top-right corner.
- 3. If your 'My libraries' list is empty, or you need to add a new library, tap Add a library. Tap a library on your list to go to your library's website.



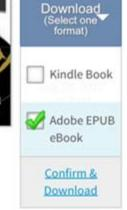
- 4. When your library website opens, find a title to borrow by running a search or tapping on something that looks interesting.
- After you select a title, tap Borrow to check it out.
- 6. Your library bookshelf opens, displaying title(s) you have checked out.
- Select a format from the **Download** drop-down menu, then tap **Confirm & Download**.



Note: iPad/iPhone/iPod owners can select Kindle Book format if you have the Kindle App installed on your device.









Maryland's Digital eLibrary Consortium

THE RUTH ENLOW LIBRARY OF GARRETT COUNTY www.relib.net 301-334-3996

Apple iOS



For additional info and how-to videos, visit:

http://bit.ly/MDODHelp

Step 1

Download our app, OverDrive Media Console (OMC), from one of the following:

- Apple App Store
- http://omc.overdrive.com/v3-available-now/ios.php



Step 2

Open OMC and <u>find your library's OverDrive-powered website</u>. In newer versions of the app, you can do this by swiping from left to right to open the **Home menu**, then tapping **Add a library**.

In older versions of the app, tap the **Get Books+** button, then **Add a library**.

- Tap the star to save your library's website to your library list.
- Tap your library's name to start browsing.

Step 3

Log into your library's OverDrive-powered website with your library card and borrow a book.

Pssssst.....Flip this guide over to see the steps for borrowing a book!

Step 4

Find borrowed books under your account in your library website. You can:

- Download <u>EPUB eBooks</u>* and <u>MP3 audiobooks</u> directly to OMC.
- Tap Read to open and read OverDrive Read eBooks right in your browser.
- If you've installed the Kindle reading app from the Apple App Store, you can select Kindle Book (U.S. only) to complete checkout on Amazon's website and send the book to your Kindle reading app.

*Note: To read eBooks in OMC, follow the prompts to <u>authorize your device</u> with an Adobe ID. It's a one-time, free process that takes just moments to complete.

Frequently Asked Questions

How many downloadable eBooks and audiobooks can I check out from Maryland's Digital Library (aka Overdrive)?

Answer: 6

For how many days can I borrow down-loadable eBooks and audiobooks?

Answer: Your choice: 7, 14, or 21 days

How much are the late fees if I don't return my downloadable eBooks and audiobooks on time?

Answer: There are no late fees! The titles you download from Maryland's Digital Library automatically expire once their loan period is up.

Can I renew downloadable eBooks and audiobooks?

Answer: Yes, as long as no other readers have placed a hold for the title. You'll see a Renew option in the Bookshelf area of the app.